

WXPM

Mini Outdoor Emergency Light

DATE:	COMMENTS:
PROJECT	



FEATURES

- Architecturally appealing wet location LED light for outdoor applications.
- Built to last with a durable die-cast design and anti-UV coating.
- Suitable for extreme conditions with -22°F to 122°F temperature rating.
- Full cutoff light distribution minimizes glare and maximizes coverage.
- Designed for quick and easy installation.
- Remote option offers field selectable power with 1W, 2W and 3W options.



ORDERING INFORMATION WXPM-AC-BZ

1. SERIES 2. OPERATION 3. HOUSING COLOR

 AC
 AC Only
 BK
 Black

 EM
 Battery Backup
 BZ
 Bronze

 REM
 3-12VDC Remote Lamp
 WH
 White

SPECIFICATIONS

CONSTRUCTION

Die-cast aluminum housing

WXPM

- UV resistant powder-coated finish
- Polycarbonate lens

MOUNTING

• Wall mount with 90° full cutoff light distribution.

TEMPERATURE RATING

-22°F to 122°F (-30°C to 50°C)

APPROVALS

- UL Listed to standard UL 924 & CAN/ ULC-S572
- NFPA 101 Life Safety Code
- IP65
- IK08

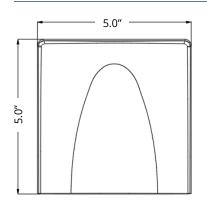
WARRANTY

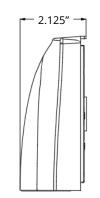
Isolite offers a 5-year limited warranty. For further details, refer to General Warranty and Obligations in the Isolite manual or on our website.

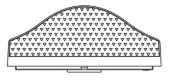


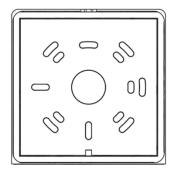


DIMENSIONS



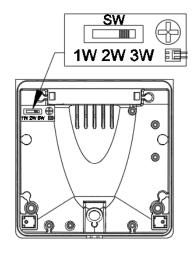


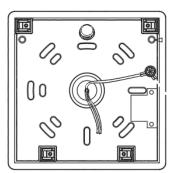




DRAWINGS

FIELD SELECTABLE POWER





SPACING CHARTS

OPEN CORRIDOR - WALL MOUNT

- Room Dimensions: 80' Long x 6' Wide
- Reflectance: 80% Ceiling / 50% Wall / 20% Floor
- NFPA 101 Requirements: 40:1 Maximum/Minimum Ratio

Fixture: WXPM-REM-1W

MOUNTING HEIGHT (FT)	PATH OF EGRESS (FT - WIDE)	SPACING DISTANCE (FT)
7.5	3	14
	6	13
10	3	11
	6	10

Fixture: WXPM-REM-2W

MOUNTING HEIGHT (FT)	PATH OF EGRESS (FT - WIDE)	SPACING DISTANCE (FT)
7.5	3	25
	6	24
10	3	21
	6	20

Fixture: WXPM-REM-3W

MOUNTING HEIGHT (FT)	PATH OF EGRESS (FT - WIDE)	SPACING DISTANCE (FT)
7.5	3	31
7.5	6	30
10	3	27
10	6	26

Fixture: WXPM-EM

MOUNTING HEIGHT (FT)	PATH OF EGRESS (FT - WIDE)	SPACING DISTANCE (FT)
7.5	3	31
7.5	6	30
10	3	24
	6	23

Fixture: WXPM-AC

MOUNTING HEIGHT (FT)	PATH OF EGRESS (FT - WIDE)	SPACING DISTANCE (FT)
7.5	3	50
	6	48
10	3	50
	6	48